

# Sunnyslope

**2023-2024 Student Survey Fall 2023** 





#### **Summary**

Topic Description	Results	Comparison	
Academic preparation	89%	91%	Washington Elementary School District
School Climate  Perceptions of the overall social and learning climate of the school.	<b>76</b> %	<b>77</b> %	Washington Elementary School District
School Safety  Perceptions of student physical and psychological safety at school.	70%	70%	Washington Elementary School District
School operations	<b>72</b> %	75%	Washington Elementary School District
Self-Management  How well students manage their emotions, thoughts, and behaviors in different situations.	63%	70%	Washington Elementary School District
Social Awareness  How well students consider the perspectives of others and empathize with them.	<b>75</b> %	79%	Washington Elementary School District
Student Engagement	61%	59%	Washington Elementary School District
Supportive Relationships  How supported students feel through their relationships with friends, family, and adults at school.	82%	85%	Washington Elementary School District

455 responses



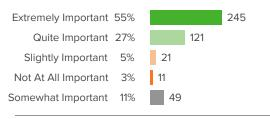
#### **Academic preparation**



District average: 91% Washington Elementary School
District

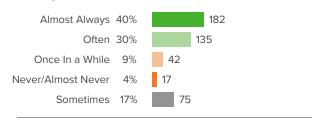
How did people respond?





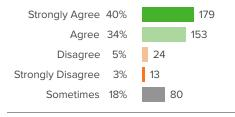
Favorable: 92%

#### Q.2: My teachers tell me that I can do well in school.



Favorable: 84%

# Q.3: My classes are preparing me to do well in the next grade.



Favorable: 90%



#### **School Climate**

Your average

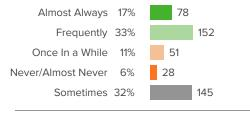
455 responses

**76%** 

District average: **77%** Washington Elementary School District

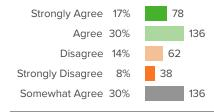
How did people respond?

## Q.1: How often do people treat each other with respect at your school?



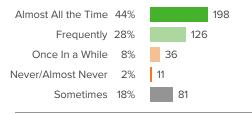
Favorable: 74%

### Q.2: The behavior of other students does not affect my learning at my school.



Favorable: 68%

#### Q.3: At your school, adults treat students with respect.



Favorable: 87%



#### **School Safety**

Your average

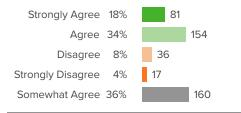
**70**%

455 responses

District average: **70%** Washington Elementary School District

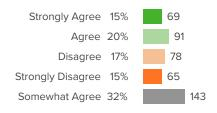
How did people respond?

# Q.1: Students in my school can disagree with each other without using physical contact.



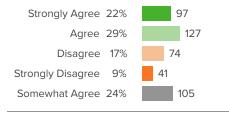
Favorable: 82%

#### Q.2: Students in my school do not bully other students.



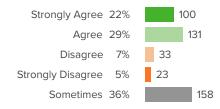
Favorable: 53%

#### Q.3: I do not worry about my physical safety while at school.



Favorable: **66%** 

### Q.4: If a student is bullied in school, they know how to get help.



Favorable: 80%



#### **School operations**

Your average

**72**%

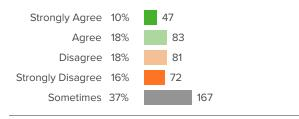
455 responses

District average: **75%** Washington Elementary School

District

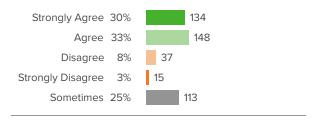
How did people respond?

## Q.1: The restrooms in my school are clean and safe for me to use.



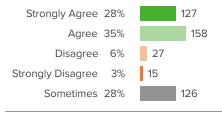
Favorable: **46%** 

#### Q.2: I am proud of how my school looks.



Favorable: 84%

#### Q.3: My school cafeteria is a clean and safe place for me to eat.



Favorable: 87%



#### **Self-Management**

Your average 63%

District average:

**70**%

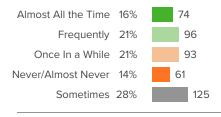
Washington Elementary School

District

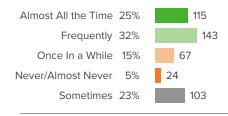
455 responses

How did people respond?

### Q.1: How often do you remain calm, even when someone is bothering you or saying bad things?



Q.2: How often do you allow others to speak without interruption?



Favorable: **52%** 

Favorable: 74%



#### **Social Awareness**

Your average

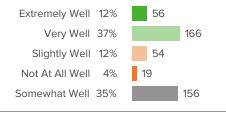
**75**%

455 responses

District average: **79%** Washington Elementary School District

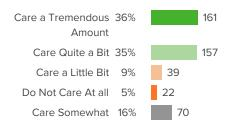
How did people respond?

### Q.1: How well do you understand other people's thoughts and ideas?



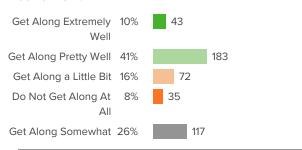
Favorable: 75%

### Q.2: How much do you care about other people's feelings?



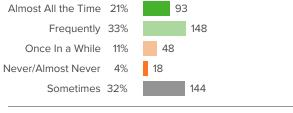
Favorable: 84%

#### Q.3: How well do you get along with students you don't know?



Favorable: 68%

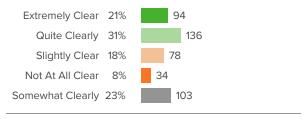
#### Q.4: How often do you support other students?



Favorable: 79%



#### Q.5: How clearly are you able to name and understand your feelings?



Favorable: 79%

are you of their views?

Extremely Respectful 17%

Quite Respectful 44%

Slightly Respectful 12%

Not At All Respectful

Somewhat Respectful 23%

Q.6: When others disagree with you, how respectful

77

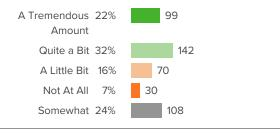
55

19

197

Favorable: 67%

#### Q.7: To what extent are you able to stand up for yourself without judging others?



Favorable: 71%



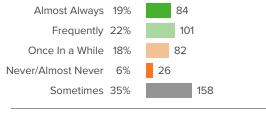
#### **Student Engagement**

Your average
61%
455 responses

District average: **59%** Washington Elementary School District

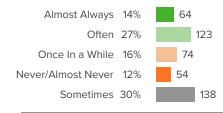
How did people respond?

# Q.1: How often do you get so focused on activities in your classes that you lose track of time?



Favorable: 63%

### Q.2: When you are not in school, how often do you talk about ideas from your classes?



Favorable: 59%



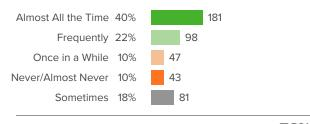
#### **Supportive Relationships**



District average: **85%** Washington Elementary School District

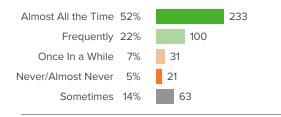
How did people respond?

### Q.1: I believe I have a teacher or other adult from school who supports me.



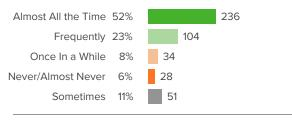
Favorable: **76%** 

### Q.2: I believe I have a family member or other adult outside of school who supports me.



Favorable: 86%

#### Q.3: I believe I have a friend from school who supports me.



Favorable: 85%